

Key Statistics 2022

## 2021/22 Key Statistics

### For the year ended 20 February 2022



S&P rating

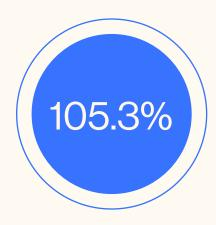


Free Reserves



US\$ -2.8m

**Investment Return** 



6 year average combined ratio



Solvency II capital ratio



# 2021/22 Key Statistics

## Gross Tonnage by Vessel Type



34% Bulk Carrier



26% Container



5% General Cargo



22% Tanker



10% Cruise & Ferry

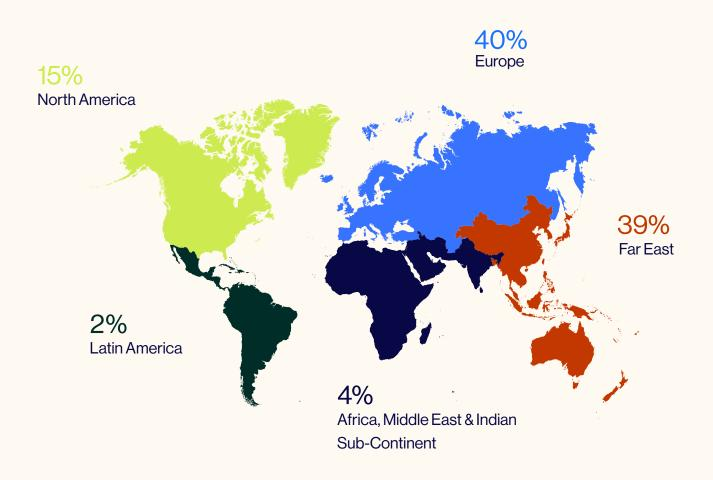


3% Other



# 2021/22 Key Statistics

## Gross Tonnage by Vessel Type



## Age of Vessels

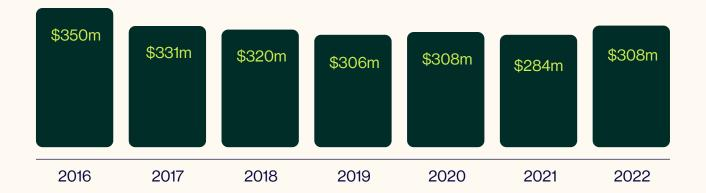




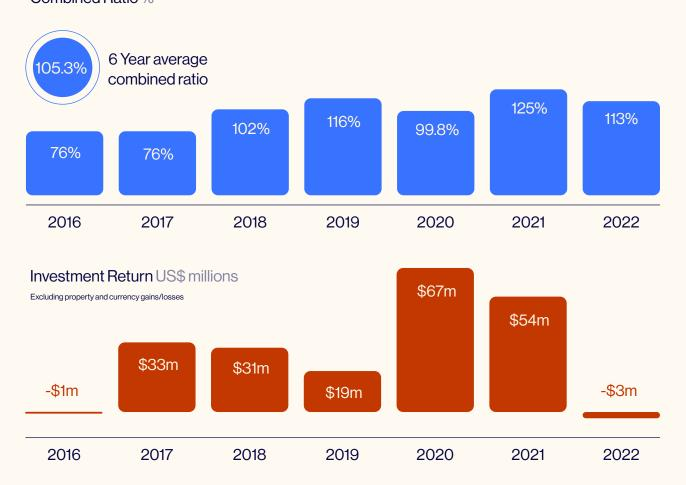
# 2021/22 Financial Highlights

### For the year ended 20 February 2022

### Gross Premium Written US\$ millions



#### Combined Ratio %





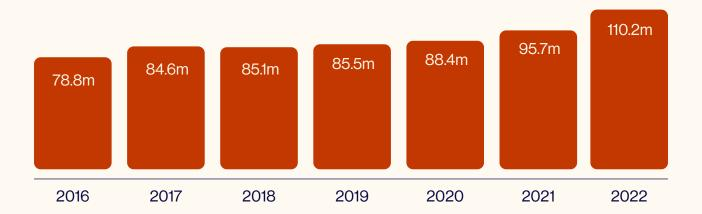
## 2021/22 Financial Highlights

### For the year ended 20 February 2022

### Free Reserves US\$ millions



### Owned Tonnage GT millions



### **Asset Allocation**

